Search Results

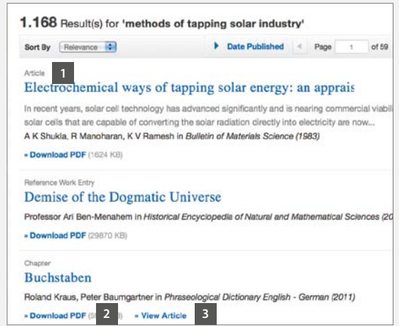

Structure of list items within a search result page
1_ Type of content 2_ Download PDF 3_ View in HTML

Journal Homepage

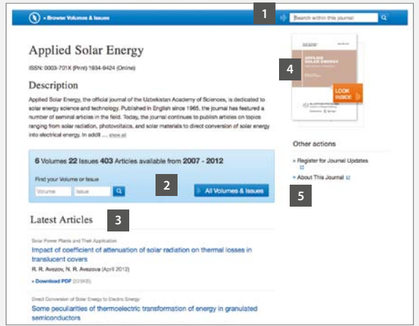

1_ Search within this journal
2_ Volumes & Issues Browse 3_ List of latest articles
4_ Look Inside (Preview) 5_ About This Journal

Book Homepage

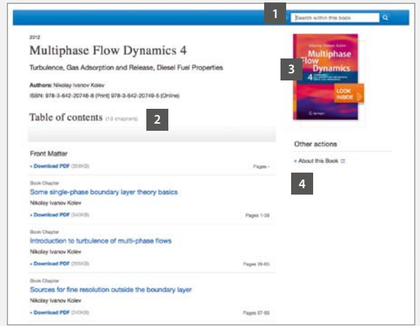

1_ Search within this book 2_ Table of contents with book chapters 3_ Look Inside (Preview) 4_ About This Book

Article / Chapter Page

1_ Download PDF 2_ View (HTML) Article 3_ Look Inside (Preview) 4_ Abstract 5_ Related Articles 6_ Supplementary Material 7_ References 8_ About this Article
9_ Citation Export 10_ 'Within this Article'-functionality

Export Citation

Below the journal or book cover there is a link offered that allows to export citations.

Citations can be exported in the following formats:

- ProCite (RIS)
- Reference Manager (RIS)
- Ref Works (RIS)
- BookEnds (RIS)
- EndNote (RIS)
- PubMed (TXT)
- Text only (TXT)
- BibTeX (BIB)

Online training resources are available on springer.com/rd

H7536 / COR-40

Springer rd.springer.com

Springer for R&D

Quick Reference Guide

for Research & Development

Getting Started

Go to rd.springer.com

1_ Log In to be a recognized user

The Homepage is divided into three parts:

2_ Content available by content type

3_ Easy Search functionality with fast & easy Google-like auto-suggest

4_ Browse functionality by industry or discipline

5_ Here you see the most recent downloads within your organization.

Recent Activity

Search Options

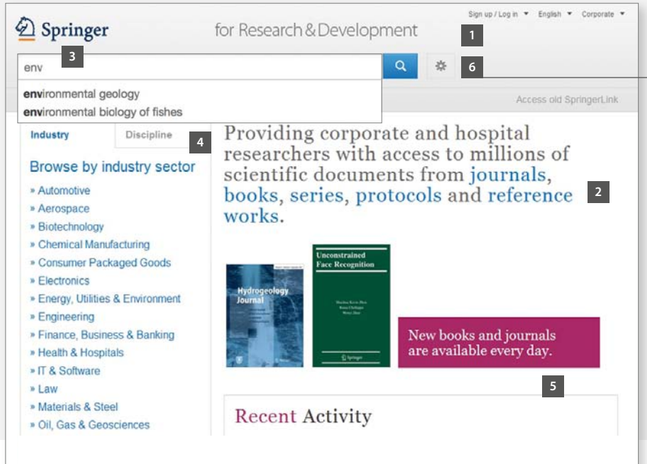

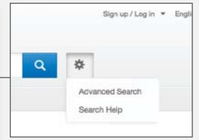

6_ Advanced search and help functionality can be accessed by clicking the 'settings wheel'

Browse by Industry / Discipline / Resource

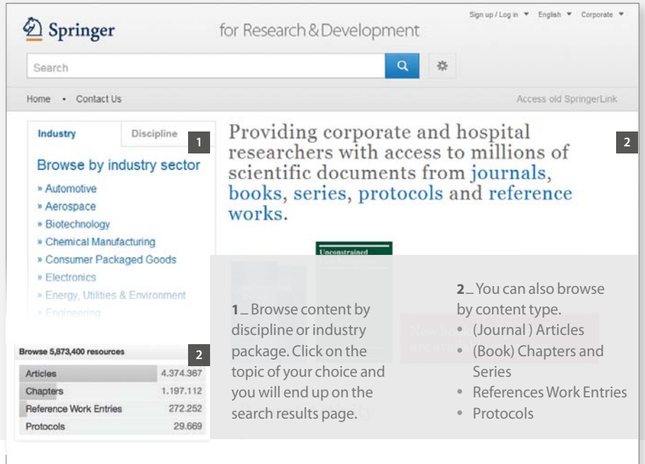

1_ Browse content by discipline or industry package. Click on the topic of your choice and you will end up on the search results page.

2_ You can also browse by content type.

- (Journal) Articles
- (Book) Chapters and Series
- References Work Entries
- Protocols

Search Results Page

Filter Options

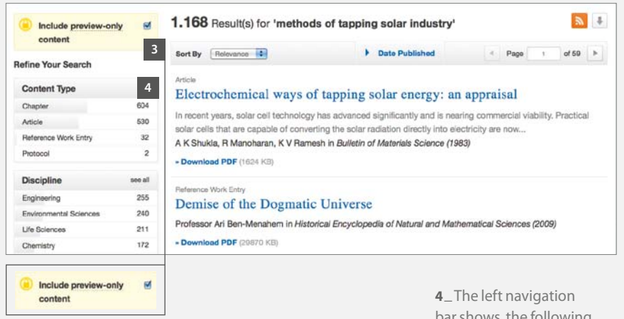

3_ Uncheck the yellow box 'Include preview-only content', if you prefer to see only the content accessible by your institution.

By default you see **all results** displayed, i.e. content you have access to and **preview-only** content.

4_ The left navigation bar shows the following **predefined filter options**:

- Content Type
- Discipline
- Subdiscipline
- Published In
- Language